
# Person Evidence Management 8.1.1

Enablement material



# Agenda

- 1. Introduction
- 2. Business Overview
- 3. Change of Circumstances
- 4. Technical Overview
- 5. Upgrade Considerations
- 6. Where to Find More Information



#### Introduction

- Person Evidence Management is a separately licensed module.
- Person Evidence Management integrates with platform business processes. As of v8.1.1 this module is not supported with the Curam Income Support module, the Curam Income Support for Medical Assistance module or the Curam Child Welfare module.
- Extending the offering to all our solutions; Income Support, Insurance
   Affordability, Child Welfare and Workers Compensation, will be based on
   customer interest.

# Business Overview

#### Who do we serve



Emma Harris

Delivery of Benefits Caseworker; case ownership model



David Nadar

Delivery of Benefits Caseworker; work queue driven model Targeting all caseworkers who manage person evidence; both Emma and David.

#### Person Evidence Management

- Person Evidence Management allows person evidence to be managed centrally independent of any benefit.
- Where an agency can streamline verification requirements, Person Evidence
  Management allows an agency to verify this data once only for use on any application,
  providing efficiency gains to the agency.
- This person centric approach is especially advantageous to customers delivering benefits across multiple integrated cases:
  - Benefit access can be restricted to only the caseworkers who need it, to ensure data privacy of citizens, without impact on caseworkers having visibility on the latest person evidence.
  - All caseworkers have access to person evidence regardless of status and will not be asking citizens for evidence that has already been submitted to the agency.
  - Support for digital updates to person evidence extended by removing the correlation to benefit delivery or entitlement.
- In general, evidence types should not be maintained at the person level where they have benefit specific verifications requirements. These evidence types can be maintained within an integrated case.

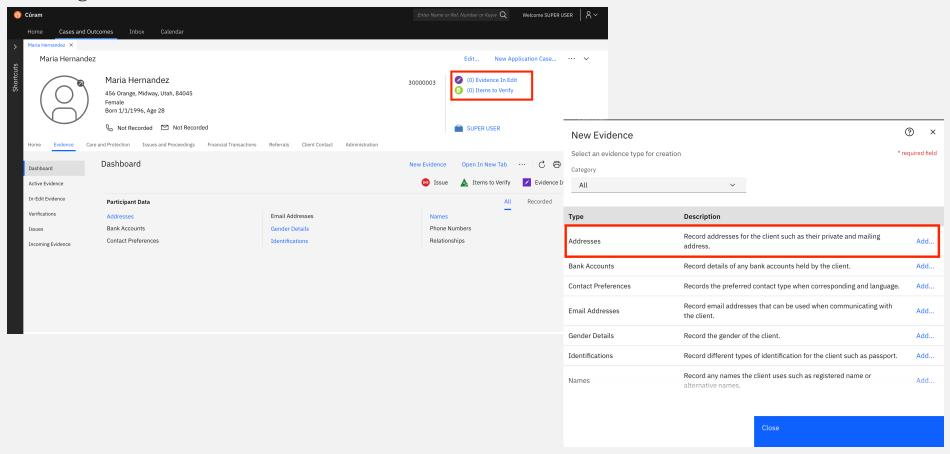
Our citizen Maria has recently moved address, and she calls the government agency she receives benefits from, to update her information.

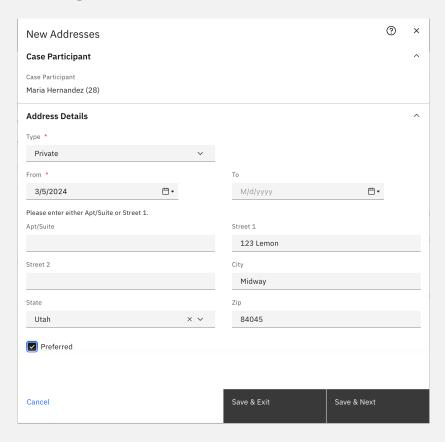
David the caseworker, will change Maria's address.

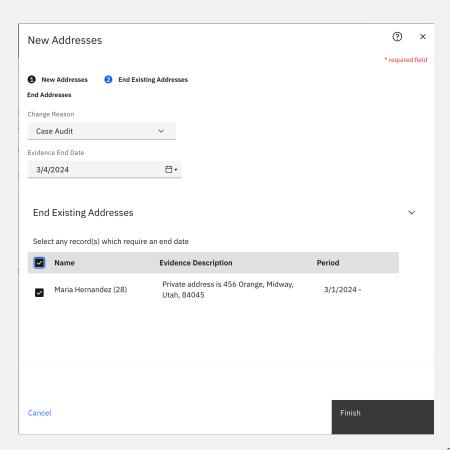
This enhancement allows David to make the change within Maria's person profile where it can immediately be available to all other caseworkers

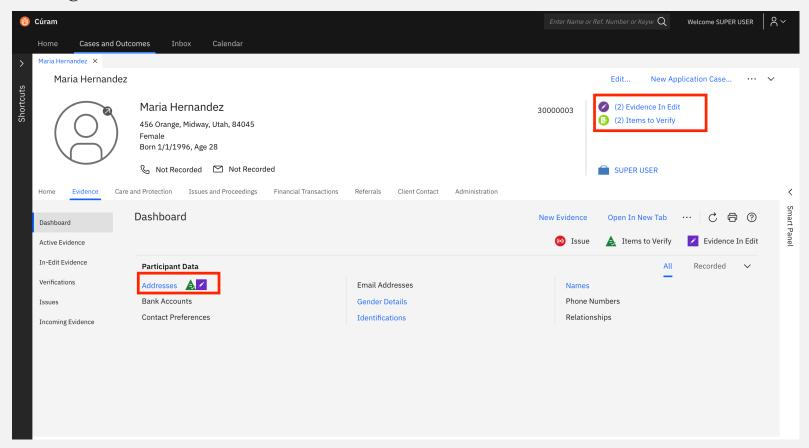


David Nadar Delivery of Benefits, Caseworker









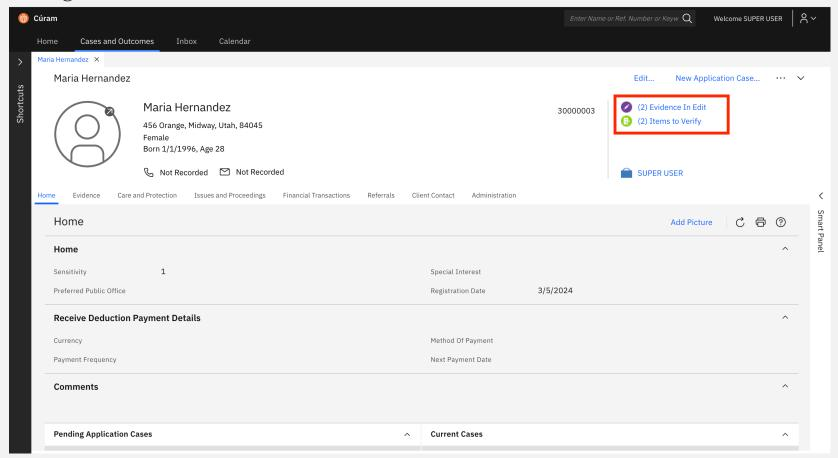
Maria's address change is in an in-edit state awaiting the necessary verification. A few days later, Maria provides the required proof of address to the government agency.

Emma the caseworker, will now verify the address change for Maria.

Again, this change is made within Maria's person profile where it can immediately be available to all other caseworkers

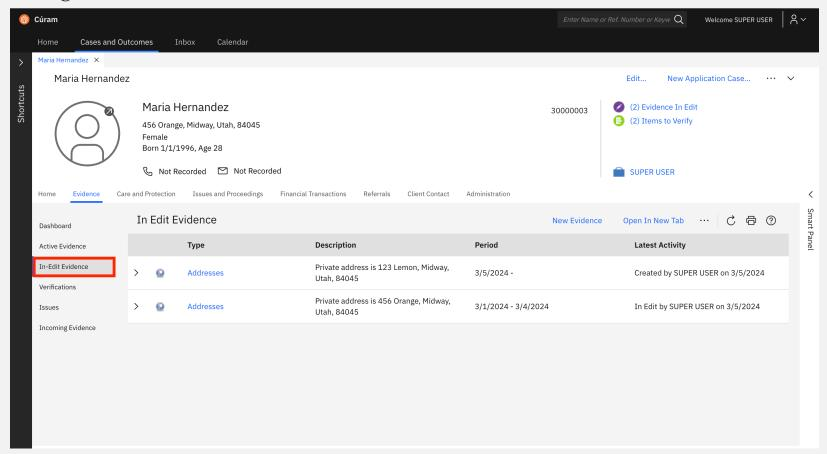


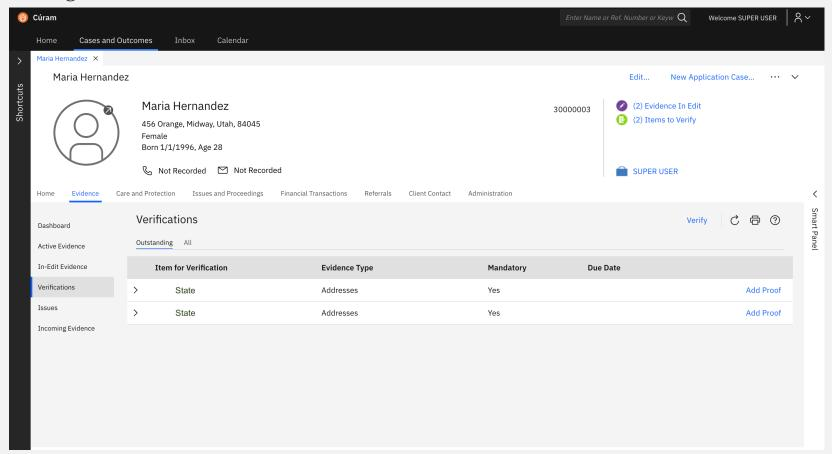
**Emma Harris**Delivery of Benefits, Caseworker

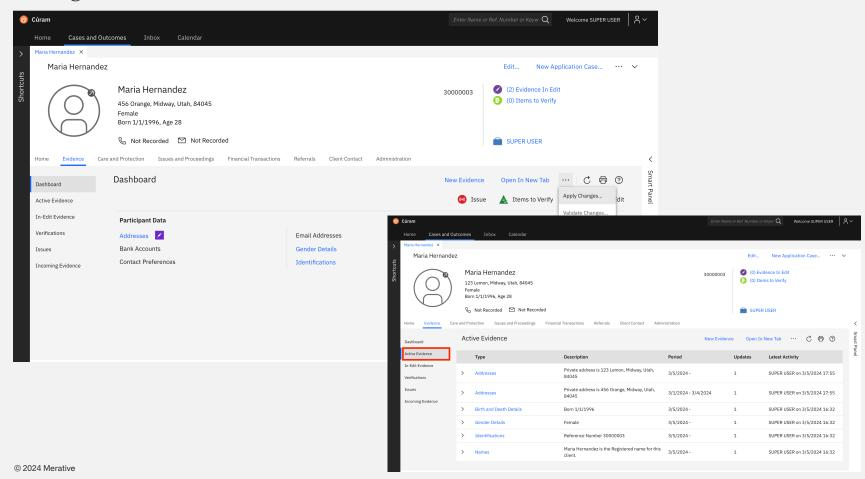


© 2024 Merative

12







# Technical Overview

#### Person Evidence Management

- Person Evidence Management utilizes a new case construct Person Evidence Case (PEC) to deliver the evidence workspace.
  - It allows for person evidence captured at the Person level to make use of the full evidence lifecycle to support the centralization of person evidence.
  - It is a system level case not visible to users of the application.
  - It is a new/separate case which is a new, additional layer on top of existing participant data case.
  - Tight synchronization between these two cases provided for the 10 out-of-the-box evidence types ensure any existing usage of person evidence is unimpacted.

# The 10 out-of-the-box evidence types are:

- ✓ Addresses
- ✓ Birth and Death Details
- √ Gender
- √ Identifications
- ✓ Names
- ✓ Contact Preferences
- ✓ Phone Numbers
- ✓ Relationships
- ✓ Bank Accounts
- √ Email Addresses

#### Using Person Evidence Management

• Administrators can enable Person Evidence Management processing by setting the system property in the administration application to YES. By default this property is set to NO.

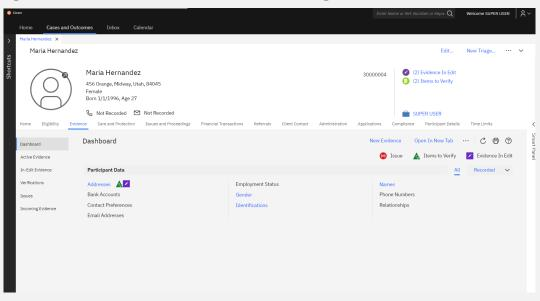
<u>Note</u>: Once enabled, we recommend that you do not disable Person Evidence Management as enabling it determines a way of managing person and prospect persons.

• When Person Evidence Management processing is enabled, administrators can configure evidence, verifications, and the smart navigator.

Sysadmin properties	Default value	Description
Enable Person Evidence Case (curam.pec.enabled)	NO	Determines whether Person Evidence Management is enabled for persons/prospect persons.
Enable Demographics (curam.pec.demographicsenabled)	NO	Determines whether the demographics tab is enabled for persons with an underlying person evidence case.

#### Using Person Evidence Management

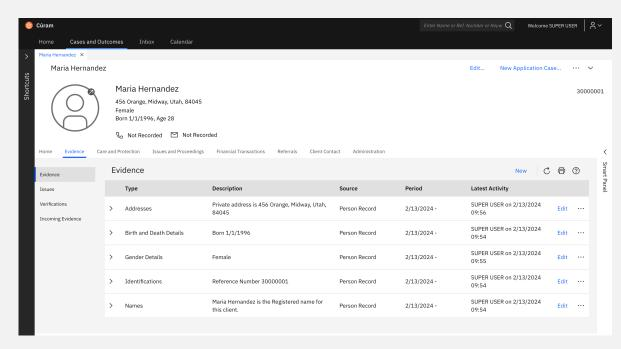
- Person Evidence Management provides a full evidence lifecycle for all evidence types that are configured for a person or prospect person, enabling maintenance of evidence at the person level.
- An evidence dashboard view and active and in-edit lists provide caseworkers with a consistent user experience for managing evidence across the system.
- Evidence can exist in both an in-edit and active state and remains in-edit until it is activated. Evidence for which one or more mandatory verifications have been configured cannot be activated until outstanding verifications are satisfied.
- Context panel provides the ability to view:
  - Items to verify
     When caseworkers select the Items to
     Verify link, the Outstanding in-line tab
     on the verifications page opens.
  - In-edit evidence records
     When caseworkers select the
     Evidence in Edit link, the In Edit
     Evidence list page opens.



19

#### Maintaining Person Evidence at Integrated Case level

- Customers opting **not** to use Person Evidence Management may continue to use an integrated case to maintain person evidence and share these changes to person level where it is stored on a participant data case.
- No updates are required within the administration application as, by default, the property for Person Evidence Management is not
  enabled.
- Evidence at the person level remains as is i.e. with an active evidence list page.
- Synchronization is not applicable since it is only by enabling Person Evidence Management that synchronization between person evidence case and participant data case is required.



#### Upgrade Considerations

- When enabling Person Evidence Management, two main areas must be addressed:
  - 1. Configuration specific to participant data case must be updated to reference person evidence case.
    - Participant verification configurations to be removed from participant data case and reapplied to person evidence case.
    - Participant data case evidence sharing configurations to be removed and recreated against person evidence case.
  - 2. Data tied to participant data case must be migrated to person evidence case.
    - The PEC Migration Batch process is provided to facilitate the migration of data from participant data case to person evidence case. This manages data migration from a default product standpoint and acts as a foundation that customers can build upon based on their specific customizations.
- Customers are responsible for their own rulesets and therefore will need to make the changes required given that common person evidence is no longer on an integrated case and instead on a person evidence case.

#### Where to Find More Information

- Merative Social Program Management Documentation 8.1.1
  - What's New in Cúram 8.1.1
  - o Person Evidence Management Guide
  - Cúram Upgrade Guide (Section 10.30 PEC Migration Batch)

Thank you



#### Forward Looking Statement

Merative's statements regarding its plans, directions and intent are subject to change or withdrawal without notice at Merative's sole discretion.

Information regarding potential future products is intended to outline our general product direction and it should not be relied on in making a purchasing decision.

The information mentioned regarding potential future products is not a commitment, promise, or legal obligation to deliver any material, code or functionality. Information about potential future products may not be incorporated into any contract. The development, release, and timing of any future features or functionality described for our products remains at our sole discretion.

#### © Merative 2024. All Rights Reserved.

The information contained in this publication is provided for informational purposes only. While efforts were made to verify the completeness and accuracy of the information contained in this publication, it is provided AS IS without warranty of any kind, express or implied. In addition, this information is based on Merative's current product plans and strategy, which are subject to change by Merative without notice. Merative shall not be responsible for any damages arising out of the use of, or otherwise related to, this publication or any other materials. Nothing contained in this publication is intended to, nor shall have the effect of, creating any warranties or representations from Merative or its suppliers or licensors, or altering the terms and conditions of the applicable license agreement governing the use of Merative products.

Product release dates, availability and/or capabilities referenced in this presentation may change at any time at Merative's sole discretion, and are not intended to be a commitment to future product or feature availability in any way. Not all Merative products are available in all jurisdictions in which Merative operates. Nothing contained in these materials is intended to, nor shall have the effect of, stating or implying that any activities undertaken by you will result in any specific performance results, and an individual user may achieve results different than any stated here.

Any customer examples described are presented as illustrations of how those customers have used Merative products and the results they may have achieved. Actual environmental costs and performance characteristics may vary by customer.

Merative, the Merative logo, and merative.com are trademarks of Merative, registered in many jurisdictions worldwide. Other product and service names might be trademarks of Merative or other companies.

